

# Chronic obstructive pulmonary disease exacerbations and progression in relation to ambient air pollutants exposure

# Miglena Doneva<sup>1</sup>, Guenka Petrova<sup>1</sup>, Daniela Petrova<sup>2</sup>, Maria Kamusheva<sup>1</sup>, Valentina Petkova<sup>1</sup>, Konstantin Tachkov<sup>1</sup>, Ventsislava Pencheva<sup>2</sup>, Ognyan Georgiev<sup>2</sup>

<sup>1</sup>Faculty of Pharmacy, Medical University of Sofia, Sofia, Bulgaria; <sup>2</sup>UMBAL "Alexandrovska", Department of Propaedeutic of Internal Medicine, Medical University of Sofia, Sofia, Bulgaria

*Contributions:* (I) Conception and design: D Petrova, G Petrova, M Doneva; (II) Administrative support: D Petrova, G Petrova, O Georgiev; (III) Provision of study materials or patients: D Petrova, O Georgiev; (IV) Collection and assembly of data: D Petrova, V Pencheva, O Georgiev; (V) Data analysis and interpretation: M Doneva, D Petrova, G Petrova; (VI) Manuscript writing: All authors; (VII) Final approval of manuscript: All authors. *Correspondence to:* Miglena Doneva, PhD. Faculty of Pharmacy, Medical University of Sofia, 2 Dunav Str., 1000 Sofia, Bulgaria. Email: miglena\_doneva@abv.bg.

**Background:** The information for the impact of air pollutants on the severity of chronic obstructive pulmonary disease (COPD) and hospital admissions in Bulgaria is scarce. The aim of the study is to assess the relationship between some ambient air pollution and exacerbations levels as well as hospital admissions of patients with COPD in Bulgaria.

**Methods:** A multi-center, prospective, one-year observational study was conducted among 426 COPD patients. Data from pollution monitoring are collected from the Executive Environment Agency (EEA).

**Results:** The results showed that the pollution with sulfur dioxide (SO<sub>2</sub>) is less than limit concentrations recommended by the European Union and World Health Organization (WHO), while the pollution with PM exceeds limits values of WHO two times. The mean rate of exacerbations in selected towns are between 0.5–3, the number of exacerbations with hospitalization are between 0.2–1.8 and length of hospital stay is between 1–14 days.

**Conclusions:** The study confirms that air pollution leads to increased number of exacerbations and hospital stay. The patients with mild level of COPD have 0.86 exacerbations and 2.61 days in hospital per year, while in case of very severe COPD these values increase 4 times. Outside pollutions lead to worsening of the disease severity and hospitalizations due to a higher rate of COPD exacerbations.

**Keywords:** Air pollution; particulate matter; chronic obstructive pulmonary disease (COPD); exacerbations; hospital stay

Submitted Dec 03, 2018. Accepted for publication May 07, 2019. doi: 10.21037/jtd.2019.05.50 **View this article at:** http://dx.doi.org/10.21037/jtd.2019.05.50

# Introduction

Air pollution has a wide variety of harmful effects on humans. The levels of pollutants are high in urban areas due to the concentration of pollution sources from traffic, industry, power plants and households (1,2). In 2014, 92% of the world population was living in places exposed to air pollutants with levels considered dangerous by World Health Organization (WHO) (3). Commonly measured pollutants are gaseous air pollutants sulfur dioxide (SO<sub>2</sub>), ozone (O<sub>3</sub>), carbon oxide (CO), nitrogen dioxide (NO<sub>2</sub>) and particle matters with size 10 microns (PM<sub>10</sub>) and 2.5 microns (PM<sub>2.5</sub>). PMs are the major causes of acute and chronic respiratory diseases (4). Worldwide, it is estimated that PM causes about 25% of lung cancer mortality, 8% of chronic obstructive pulmonary disease (COPD) mortality, and about 15% of ischaemic heart disease and stroke (5). The pollutants are associated

#### Journal of Thoracic Disease, Vol 11, No 6 June 2019

with those diseases and have effects even at short-term low levels of exposure fluctuations (4,6,7).

COPD is a progressive disease associated with a chronic inflammatory process in the airways and the lungs, resulting in respiratory disturbance, reduced quality of life and increased mortality (8). During the disease the airflow obstruction and exacerbation frequencies associated with poorer health status are high, which lead to increased hospitalizations, morbidity and mortality (9). Exacerbations of existing COPD are defined as "a short-term episodes during which the normal inflammatory process is enhanced" (9). Mechanisms of acute exacerbation of respiratory symptoms in COPD are investigated in a number of studies (10,11). Exacerbations are associated with predominantly airway inflammation, a systemic inflammatory response or viral infection (11). The potential mechanisms of exacerbations also depend on circulating particles into the blood stream which create vascular dysfunction with potential systemic effects, air pollutant-related oxidative stress which damage the epithelium of the airways and reduce the immune response (12). COPD patients have also more particle deposits in the lung (12).

The relationships between levels of ambient air pollution and an increase in COPD exacerbations and hospitalizations has been investigated by many authors (8,9,13-16). There is scarce information for the effects of different pollutants on the severity of COPD and hospital admissions in Bulgaria although it is the most polluted country in Europe in terms of PM<sub>10</sub> for 2012, followed by Poland and Slovakia. The percentage of population in Bulgaria exposed to excessive PM<sub>10</sub> levels in 2012 is close to 90% while in the EU it is above 38% (17).

Fine particle pollution remains a major problem in some large cities in Bulgaria (18). The diseases of respiratory system have significant economic and social burden and are one of the major reasons for hospitalization in the country (19,20). It is known that 9.7% of hospitalized patients in the country suffered from COPD (21). The number of hospitalizations for COPD patients between 2013-2014 years in BG are 13,600-15,240. Hospitalization rate due to COPD exacerbations remains relatively stable among 18-19%. There are data for COPD disease in high-risk groups such as smokers (22,23). Pharmaco-economic studies about pharmacotherapy of COPD is published in the literature (24,25). The relationship between air pollution level, ambient temperature and exacerbations in COPD patients in one city was studied but there is no information about the global pollution in the country (19). That was the reason to focuss our attention on this problem.

The aim of the study is to assess the association between some ambient air pollutants and exacerbations levels as well as and hospital admissions of patients with COPD in Bulgaria.

Our ultimate goal is to assess the progress of COPD and present the trend of the severity of the illness in a period of four years following the chosen cohort of patients. In this context we focus our study on the relationship between exposure to major air pollutions ( $PM_{10}$  and  $SO_2$ ) and exacerbations levels as well as hospital admissions of COPD patients at the beginning of the period under consideration.

#### **Methods**

#### Study population

According to experts from the Bulgarian Society of Pulmonary Diseases, the total number of COPD patients in Bulgaria is about 480,000, but records from the National Health Insurance Fund showed that only part of them are diagnosed with COPD (81,218 patients for 2014) and obtained reimbursed medicines (25,26). A multi-center, prospective, one-year observational study was performed. The study period was between April 2015 and May 2016 and included 426 patients recruited from 16 towns across the country. A general population was stratified according to the residence of the surveyed persons. There are five strata: living in Sofia-town, Northwestern, Northeastern, Southwest and Southeast Bulgaria. A sample size of 405 COPD patients was considered nationally representative. Sample sizes for every stratum were determined based on estimated number of COPD patients and the number of citizens in every region. Statistical calculations were prepared with the standard error 5% and the probability 99%. The target values of patients for five strata were 180 people from Sofia, 30 from Northwestern, 77 from Northeastern, 29 from Southwest and 89 from Southeast Bulgaria. The final volume of the sample was 426. The actual number of COPD patients consist of 143 people from Sofia, 38 from Northwestern, 76 from Northeastern, 58 from Southwest and 111 from Southeast Bulgaria (27).

#### Patient recruitment

COPD patients in Bulgaria are registered by a pulmonologist who perform spirometry and manage their therapy. Patients are obliged to visit their pulmonologist at least 2492

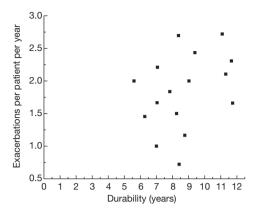


Figure 1 The durability and number of exacerbations per patient per year.

twice per year, but in case of emergencies specialists' visits could be more frequently. The selection of patients was accomplished as every fifth person who visited a pulmonologist in the span of the period under consideration (April 2015 and May 2016) and agreed to participate in the study. The information about patients' age, gender and disease duration, combined assessment of COPD per GOLD guidelines 2015, spirometry data and treatment were recorded in a registration form by the pulmonologist. The patients who participated in the study were followed between April 2015 and May 2016 and information about hospital emergency room visits, number of exacerbations and treatment were included in their registration form. Combined assessment of COPD was based on patient characteristics (demographic data, symptoms), degree of bronchial obstruction (measured through spirometry), number and severity of exacerbations per year, degree of dyspnea according to physical activity (mMRC), and results from COPD Assessment Test (CAT) for assessing quality of life (28).

#### Environmental data

Sixteen towns were included in the study which are situated near the pollution sources like industry, solid fuel combustion and power plants where the level of PM and other pollution is high. The analyses of air pollution were performed for every town. The pollution level in chosen cities for particulate matter  $PM_{10}$  and level of air pollution with  $SO_2$  was described based on data from pollution monitoring, collected by the Executive Environment Agency (EEA) (29). If in some town more than one station exists in the assessment of daily exposure to pollution the values were averaged. The information on the state of atmospheric air from all monitoring stations is received at a central dispatch point in the EEA. The data is real-time in the National Database and is preliminary. The daily average values of particulate matter and sulfur dioxide were calculated and then averaging over every month. The final data is published in the quarterly bulletins issued by the EEA after verification. The averaged value of the pollutants for observed period was used. The concentration limits of pollutants are the same as those accepted by EU according to Regulation of the Ministry of Environment and Waters and the Ministry of Health (30). The methodology of the assessment of pollution is similar like those described by Choi *et al.* 2018 (31).

#### Statistical analysis

Data were analyzed using MedCalc ver.17.9.7 (MedCalc Software). Data for number of exacerbations, hospital stay, and air pollutions are reported as mean  $\pm$  SD using descriptive statistics. The association between the incidence rate of PM<sub>10</sub> or SO<sub>2</sub> concentration and number of exacerbations or hospital stay was analyzed using linear and non-linear regression analyses.

#### **Results**

The COPD hospitalization and emergency visits as well as lung function and respiratory symptoms was investigated according to methodology described in the study of Heinrich & Schikowski (8), The potential vulnerability of COPD patients to air pollution was assessed by documenting over on one-year period. Out of the 426 patients 296 were men (69.48%) and 130 were women (30.52%). Average patient age was 66.66±9.08 years (27).

The durability of COPD was evaluated to be between 5.5 and 15 years. The average duration of disease was  $9.56\pm6.09$  years. The relationship between durability and the number of exacerbations is presented in *Figure 1* The number of exacerbations are at least one for about 90% of patients. For up to 10 years of durability of COPD the number of exacerbations is between 0.5 and 2.7 but when durability is over 10 years the exacerbations are over 1.5 per year minimum which correspond to severe and very severe state of COPD. The correlation between number of exacerbations and the days in hospitalizations was also established and it is high with  $r^2=0.62$  (*Figure 2*). Number of

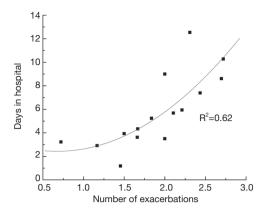
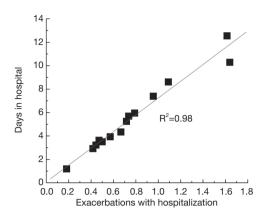


Figure 2 The correlation between number of exacerbations and hospital admissions.



**Figure 3** The numbers of exacerbations with hospital admission per patient per year.

Table 1 The number of exacerbations, severe exacerbations which need admission to hospital and stay in hospital

Severity	Exacerbations	Days in hospital	Severe exacerbations which need stay in hospital
Mild	0.87±0.03	2.61±0.17	0.22±0.02
Moderate	1.28±0.01	3.71±0.04	0.52±0.01
Severe	2.73±0.01	7.26±0.05	0.94±0.01
Very severe	3.59±0.02	12.79±0.15	1.77±0.02

exacerbations increases with worsening of patient health and are proportional to hospital admissions. The exacerbations were divided into two groups due to severity—with and without admission to hospital. The numbers of exacerbations with hospital admission per patient per year are proportional to days in hospital with high correlation coefficient of  $r^2$ =0.98 (*Figure 3*). Patients from stage A and B according to GOLD stay in hospital between 2–4 days, while patients with more than one exacerbations (stage C and D)—between 8–14 days.

The number of exacerbations, exacerbations with hospitalization and stay in a hospital were presented according to severity of COPD (*Table 1*). The severity of COPD leads to increased number of exacerbations and days of hospital stay. The patients with mild COPD have 0.87 exacerbations and 2.61 days in hospital per year, while the values for patients with very severe COPD are 3.6 and 13 days in hospital per year respectively.

The average air pollution of the cities was calculated for one-year period (April 2015–May 2016) and for year 2010 also for the purposes of comparison.

During the investigated period the values of  $PM_{10}$  is changing in interval (33.66–65.48 µg/m<sup>3</sup>). The mean

pollution with  $PM_{10}$  is 41.54±8.77 µg/m<sup>3</sup>. The towns were divided according to the level of air pollution in two groups. Those with  $PM_{10}$  under 40 µg/m<sup>3</sup>—group A and towns which limit of concentration is over 40 µg/m<sup>3</sup>—group B.

The average value for towns in group A was 34.99± 2.61  $\mu$ g/m<sup>3</sup> and for towns in group B was 46.63±8.03  $\mu$ g/m<sup>3</sup>. The number of exacerbations was presented according to pollution with  $PM_{10}$  (*Figure 4*). The results show that the average number of exacerbations are more than 1 in all but two towns. In places where the pollution with  $PM_{10}$  is under 40 µg/m<sup>3</sup> the average number of exacerbations per patient per year is 1.8±0.07, severe exacerbations which lead to hospital admission are 0.68±0.06 and days in hospital are 4.96±0.36. There is an increase in the number of exacerbations (1.8±0.07 vs. 1.97±0.04) and days in hospital (4.96±0.36 vs. 5.94±0.13) with increasing of pollution with PM<sub>10</sub>. The number of severe exacerbations with hospital admission (0.68±0.06 vs. 0.66±0.02) do not increase with  $PM_{10}$  pollution because they depend on administration mainly. The obtained results are not significantly different because of the close values of pollution levels with PM<sub>10</sub>  $(34.99\pm2.61 vs. 46.63\pm8.03 \mu g/m^3)$  (Figure 4).

The results about ambient pollution showed that SO<sub>2</sub> is

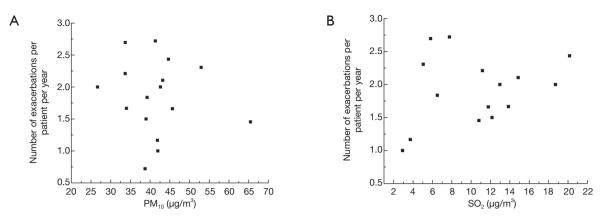


Figure 4 Exacerbations per patient according to level of pollution. (A) PM<sub>10</sub>; (B) SO<sub>2</sub>.

in the range of  $3.72-20.17 \ \mu g/m^3$ . The average pollution with SO<sub>2</sub> is  $10.54\pm3.07 \ \mu g/m^3$ . The towns which pollution with PM<sub>10</sub> is under 40  $\mu g/m^3$  the average pollution with SO<sub>2</sub> was  $10.41\pm1.92 \ \mu g/m^3$  and the level of SO<sub>2</sub> in the towns from group B is  $10.64\pm4.22 \ \mu g/m^3$  for SO<sub>2</sub>. All towns, except one have mean value of SO<sub>2</sub> under 20  $\mu g/m^3$ .

The established annual trends for pollutant SO<sub>2</sub> and  $PM_{10}$  showed a decrease in the emissions and improvement of air quality in Bulgaria in the last 5 years. Mean values of  $PM_{10}$  decreases on average with 7.2 µg/m<sup>3</sup>. The mean pollution with  $PM_{10}$  for investigated towns for 2010 is 49.81±11.11 µg/m<sup>3</sup> while the mean pollution for 2015 is 41.54±8.77 µg/m<sup>3</sup>. The differences between polluted and non-polluted towns become closer. In 2010 this was  $35.32\pm1.49 \ vs. 50.98\pm9.85 \ µg/m<sup>3</sup>$  while in 2015 was  $34.99\pm2.61 \ vs. 46.63\pm8.03 \ µg/m<sup>3</sup>$ . In all but one town the air became less polluted.

#### Discussion

The pollutants contribute strongly to smog formation and air pollution with the growth of urban centers and climate change (8). In areas with a high content of  $SO_2$  in the ambient air, the concentration of dust is also high and we investigated this fact for BG towns. The mean weekly levels of  $PM_{10}$  were found to correlate with the mean weekly levels of  $SO_2$  (19). The content of  $SO_2$  in the air of all towns under consideration is under the limit of 20 µg/m<sup>3</sup>.

The pollution with  $PM_{10}$  in the country is very close to the EU limit value—40 µg/m<sup>3</sup>. In only two towns the pollution is more than 20% higher than the mean annual value of 41.54±8.77 µg/m<sup>3</sup>. However, there are no towns in BG where  $PM_{10}$  levels are below the annual WHO air quality guideline level of 20 µg/m<sup>3</sup>. In the recent decade a decrease in the emissions of the main atmospheric pollutants and improvement of the air quality in the country was reported probably because of accepted restrictions by the local authorities and applied integrated policies to reduce dust emissions and to use cleaner modes of transport. However, in some populated areas—predominantly large cities, pollution remains still a major problem (18).

The systematic reviews and original research papers that focused on the exacerbation and progression of COPD in relation to exposure to ambient air pollutants showed that air pollution leads to exacerbations and hospitalization and as a consequence to reduced pulmonary function (9,13,14). Systematic reviews and meta-analysis from 26 papers published between 1995 and 2015 reported that the risks for COPD mortality and COPD hospital admission, ranging between 2% and 3%, increase with elevation of PM<sub>2.5</sub> or PM<sub>10</sub> levels (8). COPD hospitalization and emergency room visits were affected by an exposure to SO<sub>2</sub>. An increase per 10  $\mu$ g/m<sup>3</sup> for SO<sub>2</sub> leads to 2.1% more emergency room visits (9). Another meta-analysis, which combines 59 studies, revealed a short-term effect of all pollutants on the levels of COPD exacerbation (16). Choi et al. also concluded that air pollution increases the incidence of events such as COPDhospitalizations and exacerbations (31). Our study supports those results with the relation between the exacerbations with hospitalization and air pollution.

Hospitalization and exacerbation rates are also dependent on the disease severity, the presence of previous comorbidities, a history of exacerbation and treatment of the patient (32). The annual rate of COPD exacerbations has been estimated from 9 studies in the work of Seemungal *et al.* (15). The exacerbations are between 0.5 to 3.5 per

patient per year. Albert *et al.* after screening in clinical trial a total of 1,577 subjects reported that the frequency of exacerbations was 1.48–1.83 per patient-year according to the prescribed treatment (33). We also obtained similar results 0.87-3.59 exacerbations rate per patients per year or average exacerbations per patient per year are  $2.23\pm0.02$ .

Patients who have acute exacerbations of COPD, as compared with patients with COPD who do not have acute exacerbations, have an increased risk of death, a more rapid decline in lung function, and reduced quality of life. Most of the patients from our cohort are between 61–80 years (68.78%) and have lived with the disease for 11–20 years. A total of 86.6% of patients in cohort have acute exacerbations and were accepted in hospital.

A study included 234 hospitals in the UK showed an inhospital mortality of 7% and a 90-day mortality of 15% following admission for COPD exacerbations (34). The acute exacerbations of COPD were found to be independent indicators of a poor prognosis. The patients with the greatest mortality risk were those with three or more acute COPD exacerbations (HR 4.13, 95% CI: 1.80 to 9.41) (35). According to our study the average exacerbations with hospitalization which are considered acute exacerbations per patient per year are  $0.866\pm0.01$ . On total 30.7% (131 patients) has 3 and more exacerbations per year and 72.4% of them have 3 or 4 exacerbations per year. These are the patients with greatest mortality risk.

The average admission rate in hospital for COPD is about 200 per 100,000 people per year (36). The admission rate for North Macedonia, Romania, and Turkey is more than 200 per 100,000 patients (36). In our country this admission rate is unknown but 9.7% of hospitalized patients in the country suffered from COPD which means that about 22,000 patients were hospitalized in 2015 (21). Hospitalization rates range from as low as 2.61 to12.79 per patient per year while mean stay in hospital is 6.52 days.

The study confirms that severity of the COPD leads to increased number of exacerbations and hospital-stay. Patients with mild level of COPD have 0.86 exacerbations and 2.61 days in hospital per year, while for very severe COPD patients these values increase almost 4 times. Krachunov *et al.* reported that the frequency of acute exacerbations of COPD correlated with: NO, SO<sub>2</sub> and PM<sub>10</sub> (19). The numbers of hospital stay after exacerbations are in the range of 0.4–1.67 per patients per year which increase with pollution with PM<sub>10</sub>. It has been found that patients with GOLD stage D have five-fold higher hospitalization than hospitalizations of patients with GOLD stage A and nearly three-fold higher

admission to hospital compared to stage B patients.

#### Limitations

The study has some limitations. The pollution with  $PM_{2.5}$ , carbon monoxide CO and NO was not considered because the reports of EEA for these pollutants did not include information from some chosen towns. The mortality rate after admission to hospital with acute exacerbations of COPD was not included in this study. It worth to be estimated how the mortality risk increases with the frequency of severe acute exacerbations.

We intend to assess the progress of COPD and present the trend of the severity of the illness in a period of four years. Thus we will see an impact of changing  $PM_{10}$ exposure on respiratory health. The presented results describe only the state of the art at the beginning of investigation. The second part of our research will include the trend of severity of illness assessing the decline of FEV1 per increment of 10 µg/m<sup>3</sup> PM<sub>10</sub>.

#### Conclusions

Our study is the first Bulgarian one, which presents results by extracting data from representative sample of COPDpatients observed for a period of one year. The relationship between air pollution, number of hospitalizations and different stages of COPD were investigated for the selected towns over entire country area. The main strength of the study is the assessments of air pollution status of the chosen towns and its association with the severity of COPD in Bulgaria. The study confirms that with the increase of COPD severity and the degree of pollution the numbers of exacerbations and hospital stay increase.

# Acknowledgments

*Funding*: This study was financed by the National Science Fund in Bulgaria (Contract DFNI B-02/12 from December 12, 2014).

## Footnote

*Conflicts of Interest*: The authors have no conflicts of interest to declare.

*Ethical Statement*: The Bulgarian National Science Fund approved the study (No. B02-12/12.12.2014). Every patient

#### Doneva et al. COPD exacerbations and progression

was acquainted with the study design and purposes and provided informed consent.

# References

- WHO air quality guidelines: past, present and future. Copenhagen: WHO Regional Office for Europe; 2017.
- 2. Krzyzanowski M, Apte J, Bonjour S, et al. Air pollution in the mega-cities. Curr Envir Health Report 2014;1:185-91.
- WHO factsheets. Available online: http://www.who.int/ mediacentre/factsheets/fs313/en/
- 4. Abe KC, Miraglia SG. Health impact assessment of air pollution in São Paulo, Brazil. Int J Environ Res Public Health 2016;13. doi: 10.3390/ijerph13070694.
- WHO report 2012. Available online: https://www.who.int/ gho/phe/outdoor\_air\_pollution/en/
- Tamayo-Uria I, Altzibar JM, Mughini-Gras L, et al. Exacerbations of chronic obstructive pulmonary disease (COPD): An ecological study in the basque country, Spain (2000-2011). COPD 2016;13:726-33.
- Chen R, Huang W, Wong C, et al. Short-term exposure to sulfur dioxide and daily mortality in 17 Chinese cities: The China air pollution and health effects study (CAPES). Environmental Research 2012;118:101-6.
- Heinrich J, Schikowski T. COPD patients as vulnerable subpopulation for exposure to ambient air pollution. Curr Environ Health Rep 2018;5:70-6.
- DeVries R, Kriebel D, Sama S. Low level air pollution and exacerbation of existing COPD: a case crossover analysis. Environ Health 2016;15:98-107.
- Roca M, Verduri A, Corbetta L, et al. Mechanisms of acute exacerbation of respiratory symptoms in chronic obstructive pulmonary disease. Eur J Clin Invest 2013;43:510-21.
- Wedzicha J. Mechanisms of chronic obstructive pulmonary disease exacerbations. Ann Am Thorac Soc 2015;12 Suppl 2:S157-9.
- Li XY, Gilmour PS, Donaldson K, et al. Free radical activity and pro-inflammatory effects of particulate air pollution (PM10) in vivo and in vitro. Thorax 1996;51:1216-22.
- Ko FW, Hui DS. Outdoor air pollution: impact on chronic obstructive pulmonary disease patients. Curr Opin Pulm Med 2009;15:150-7.
- Garshick E. Effects of short- and long-term exposures to ambient air pollution on COPD. Eur Respir J 2014;44:558-61.
- 15. Seemungal TA, Hurst JR, Wedzicha JA. Exacerbation

rate, health status and mortality in COPD - a review of potential interventions. Int J Chron Obstruct Pulmon Dis 2009;4:203-23.

- Annesi-Maesano I. Air Pollution and Chronic Obstructive Pulmonary Disease Exacerbations: When Prevention Becomes Feasible. Am J Respir Crit Care Med 2019;199:547-8.
- WHO for PM. Available online: http://www.euro.who. int/\_\_data/assets/pdf\_file/0006/189051/Health-effects-ofparticulate-matter-final-Eng.pdf
- 18. Report for health in BG (in Bulgarian). Available online: www.ncphp.government.bg/files/doklad\_zdrave-17-10.pdf
- 19. Krachunov I, Ivanov Y. Particulate matter and respiratory health. Thorac Med 2014;6:8-17.
- Tachkov K, Kamusheva M, Pencheva V, et al. Evaluation of the economic and social burden of chronic obstructive pulmonary disease (COPD). Biotechnol Biotec Eq 2017;31:855-61.
- Penyovska P, Kyuchukova S, Dimova A. Hospital care in Bulgaria – trends in expenditure and activity. Health Economics and Management (in Bulgarian) 2018;67:3-10.
- 22. Pavlov P, Ivanov Y, Glogovska P, et al. COPD morbidity among smokers – an epidemiological study. Thorac Med 2011;3:50-3.
- Pavlov P, Ivanov Y, Glogovska P, et al. New epidemiological data about COPD in Pleven region. Thorac Med 2012;2:44-50.
- 24. Tachkov K, Dimitrova M, Mitov K, et al. Pharmacoeconomic studies of pharmacotherapy of COPD. Social Medicine 2017;2-3:20-8.
- 25. Ivanov Y, Nikolaev I, Nemeth I. Real-life evaluation of COPD treatment in a Bulgarian population: a 1-year prospective, observational, noninterventional study. Int J Chron Obstruct Pulmon Dis 2018;13:653-63.
- 26. Available online: www.nhif.bg
- Kamusheva M, Dimitrova M, van Boven J, et al. Clinical characteristics, treatment patterns and socio-economic burden of COPD in Bulgaria. J Med Econ 2017;20:503-9.
- 28. GOLD 2016. Available online: http://goldcopd.org/
- 29. Reports of EEA (2016). Available online: http://eea. government.bg/airq/bulletin.jsp
- Limit concentration regulation N° 12/2010 . of the Ministry of Environment and Waters. Available online: http://eea.government.bg/bg/legislation/air/Naredba\_12\_ Normi\_KAV.pdf
- 31. Choi J, Oh JY, Lee YS, et al. Harmful impact of air pollution on severe acute exacerbation of chronic obstructive pulmonary disease: particulate matter

## 2496

is hazardous. Int J Chron Obstruct Pulmon Dis 2018;13:1053-9.

- Haider M, Shafqat M, Zafar M. Impact of air pollution on severe acute exacerbation of COPD. Int J Chron Obstruct Pulmon Dis 2018;13:2101-3.
- Albert RK, Connett J, Bailey WC, et al. Azithromycin for Prevention of Exacerbations of COPD. N Engl J Med 2011;365:689-98.
- 34. Connolly MJ, Lowe D, Anstey K, et al. Admissions to hospital with exacerbations of chronic obstructive

**Cite this article as:** Doneva M, Petrova G, Petrova D, Kamusheva M, Petkova V, Tachkov K, Pencheva V, Georgiev O. Chronic obstructive pulmonary disease exacerbations and progression in relation to ambient air pollutants exposure. J Thorac Dis 2019;11(6):2490-2497. doi: 10.21037/jtd.2019.05.50 pulmonary disease: effect of age related factors and service organization. Thorax 2006;61:843-8.

- 35. Soler-Cataluña JJ, Martínez-García MA, Román Sánchez P, et al. Severe acute exacerbations and mortality in patients with chronic obstructive pulmonary disease. Thorax 2005;60:925-31.
- European Lung white book, Available online: https:// www.erswhitebook.org/chapters/chronic-obstructivepulmonary-disease/