Further results of the FRAGMATIC trial of thromboprophylaxis in lung cancer

Fergus Macbeth¹, Ben Carter¹, Simon Noble², Kerenza Hood³

¹Wales Cancer Trials Unit, Centre for Trials Research, ²Institute of Cancer and Genetics, School of Medicine, Cardiff University, Neuadd Meirionnydd, Heath Park, Cardiff, UK; ³Centre for Trials Research, Cardiff University, Neuadd Meirionnydd, Heath Park, Cardiff, UK Correspondence to: Fergus Macbeth. Wales Cancer Trials Unit, Centre for Trials Research, School of Medicine, Cardiff University, Neuadd Meirionnydd, Heath Park, Cardiff CF14 4YS, UK. Email: fergus.macbeth@btinternet.com.

Submitted Apr 08, 2016. Accepted for publication Apr 22, 2016. doi: 10.21037/tlcr.2016.05.07

View this article at: http://dx.doi.org/10.21037/tlcr.2016.05.07

The FRAGMATIC trial was a multi-centre, open-label study comparing the addition of a primary prophylactic daily dose of the low molecular weight heparin (LMWH), dalteparin, for 24 weeks to standard treatment in newly diagnosed lung cancer patients of any stage or histology (1). Its results were recently published and show that 24 weeks of daily thromboprophylactic dalteparin does not have a significant effect on overall survival at one year of newly diagnosed lung cancer patients. The entry criteria of the trial were wide and included patients with both small cell (SCLC) and non-small cell lung cancer (NSCLC) of any stage, receiving any treatment. A priori sub-group analyses were carried out and showed that there was unlikely to be a significant survival benefit for any of the following subgroups: sex, age, BMI, histological subtype or advanced stage. Of particular interest were the results for patients with SCLC because two small RCTs (2,3) had previously suggested that there might indeed be a survival benefit for these patients especially for those with limited disease. These results together with post hoc analyses of RCTs in other tumour types had raised the intriguing possibility that low molecular weight heparins might, in addition to having an antithrombotic effect, inhibit the development and progression of systemic metastases.

We now present Kaplan Meier curves together with Log-rank tests; univariable and multi-variable Cox Proportional Hazard models for the subgroups of patients with NSCLC and SCLC (Figures 1, 2). As might be anticipated from the hazard ratios (HRs) previously presented, these show no significant difference in overall

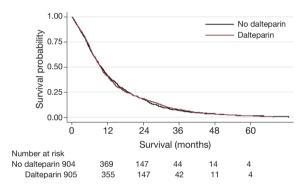


Figure 1 Survival of NSCLC patients [Log Rank P=0.931, unadjusted HR =1.00 (95% CI: 0.90–1.10; P=0.931) adjusted HR =1.01 (95% CI: 0.91–1.12; P=0.856)]. NSCLC, non-small cell lung cancer; HR, hazard ratio.

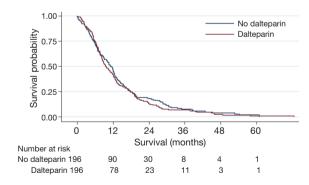


Figure 2 Survival of SCLC patients [Log Rank P=0.61, unadjusted HR =1.09 (95% CI: 0.88–1.33; P=0.434), adjusted HR =0.93 (95% CI: 0.72–1.20; P=0.769) adjusted for: Site; Sex; ECOG performance status; first treatment; and metastases]. SCLC, small cell lung cancer; HR, hazard ratio.

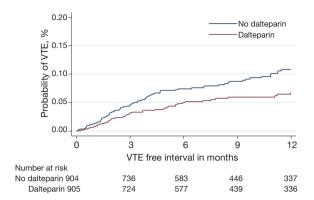


Figure 3 NSCLC patients VTE-free survival [Log Rank P=0.0097, unadjusted HR =0.65 (95% CI: 0.46–0.90; P=0.010), adjusted HR =0.60 (95% CI: 0.43–0.85; P=0.004)]. NSCLC, non-small cell lung cancer; VTE, venous thromboembolism; HR, hazard ratio.

survival between those receiving dalteparin and standard care alone. On these data, there was no evidence of a survival benefit for those with limited disease SCLC (Log Rank for extensive disease P=0.72, Log Rank for limited disease P=0.82).

These findings should be viewed with caution as they are post hoc analyses, since they were in addition to the published FRAGMATIC statistical analysis plan, and the trial was not powered to detect any differences in these subgroups. However, it appears unlikely that heparin thromboprophylaxis in a broad population of patients with either SCLC or NSCLC provides a clinically significant improvement in overall survival.

Although no survival difference was seen from the addition of dalteparin, there was a significant reduction in the incidence of radiologically confirmed venous thromboembolism (VTE) in both tumour types for those patients randomised to dalteparin (Figures 3 and 4). However, this was at the expense of an increase in clinically relevant non-major haemorrhage, thereby making routine thromboprophylaxis difficult to justify. Interestingly, of 910 lung cancer patients receiving chemotherapy and no dalteparin, 108 (11.9%) developed VTE, although the Khorana score had a limited utility in identifying those at greatest risk (4).

We therefore plan to investigate our large dataset of over 2,000 patients to see if we can identify through multivariable predictive modelling which lung cancer patients should be targeted for thromboprophylaxis.

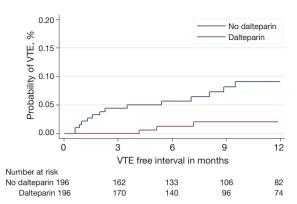


Figure 4 SCLC patients VTE-free survival [Log rank P=0.0030, unadjusted HR =0.22 (95% CI: 0.08–0.066; P=0.007, adjusted HR =0.25 (95% CI: 0.05–1.29; P=0.097)]. SCLC, small cell lung cancer; VTE, venous thromboembolism; HR, hazard ratio.

Acknowledgements

The authors would like to acknowledge all the staff and patients in the participating centers and the staff of the Wales Cancer Trials Unit involved in the recording and analysis of the trial data.

Funding: This work was funded by Cancer Research UK (CR UK/06/007), Pfizer Ltd (educational grant) and supported by National Institute for Health Research Cancer Network. FRAGMATIC EudraCT number, 2005-002438-37, and Current Controlled Trials number, ISRCTN80812769.

Footnote

Conflicts of Interest: The authors have no conflicts of interest to declare.

Comment on: Zacharski LR. Anticoagulation, ferrotoxicity and the future of translational lung cancer research. Transl Lung Cancer Res 2016;5:280-7.

References

- Macbeth F, Noble S, Evans J, et al. Randomized Phase III
 Trial of Standard Therapy Plus Low Molecular Weight
 Heparin in Patients With Lung Cancer: FRAGMATIC
 Trial. J Clin Oncol 2016;34:488-94.
- 2. Altinbas M, Coskun HS, Er O, et al. A randomized clinical trial of combination chemotherapy with and without low-

- molecular-weight heparin in small cell lung cancer. J Thromb Haemost 2004;2:1266-71.
- 3. Lebeau B, Chastang C, Brechot JM, et al. Subcutaneous heparin treatment increases survival in small cell lung cancer. "Petites Cellules" Group. Cancer 1994;74:38-45.

Cite this article as: Macbeth F, Carter B, Noble S, Hood K. Further results of the FRAGMATIC trial of thromboprophylaxis in lung cancer. Transl Lung Cancer Res 2016;5(3):347-349. doi: 10.21037/tlcr.2016.05.07

4. Noble S, Robbins A, Alikhan R, et al. Prediction of venous thromboembolism in lung cancer patients receiving chemotherapy. Journal of the International Society of Thrombosis and Haemostasis 2015;13:143.