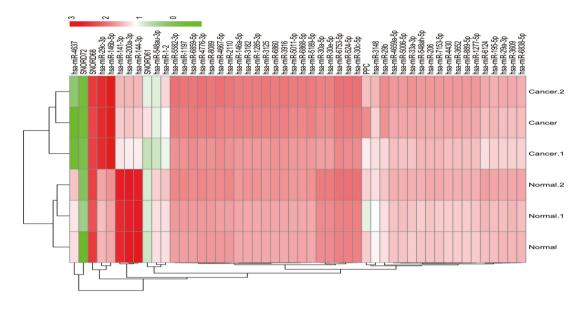
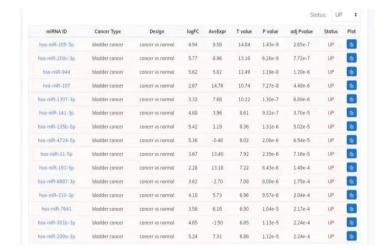
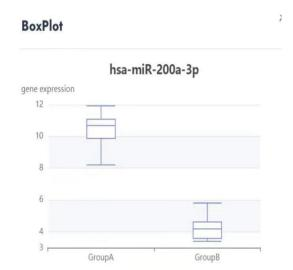
Α



В

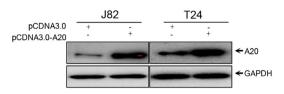




## **Group\_A:** bladder cancer cancer

## **Group\_B:** bladder cancer normal

**Figure S1** The expression of miR-200a-3p between bladder cancer and normal tissues. (A) Heat map of Agilent miRNA microarray analysis data of bladder cancer tissues and adjacent nontumor tissues. (B) The expression of miR-200a-3p in cBiopPortal database.



**Figure S2** Transfection efficacy of A20 overexpression vector in J82 and T24 cells. Western blotting was performed to assess the transfection efficiency of pcDNA3.0-A20 in J82 and T24 cells. A20, TNF-α-induced protein 3.